



Partnership in the Oilfield

Individual Solutions for Pump Systems

NETZSCH

Company

NETZSCH Group

Since 1873 NETZSCH has been developing and manufacturing machines and instruments for industry and research. Today the group consists of three globally operating business units and employs more than 3.300 people.

- Business Unit Analyzing & Testing
- Business Unit Grinding & Dispersing
- Business Unit Pumps & Systems

NETZSCH Holding

The NETZSCH Holding builds the bridge between the owning family and the business units and is mainly involved in the group strategy and the financial management.

Business Unit Pumps & Systems

For more than six decades we've been supplying worldwide NEMO® progressing cavity pumps, TORNADO® rotary lobe pumps, NOTOS multi-screw pumps, macerators/grinders, dosing technology and equipment for custom built and challenging solutions for your applications. With a worldwide production of over 50.000 pumps per year we underline our technology and market leadership.



Business Field Oil & Gas

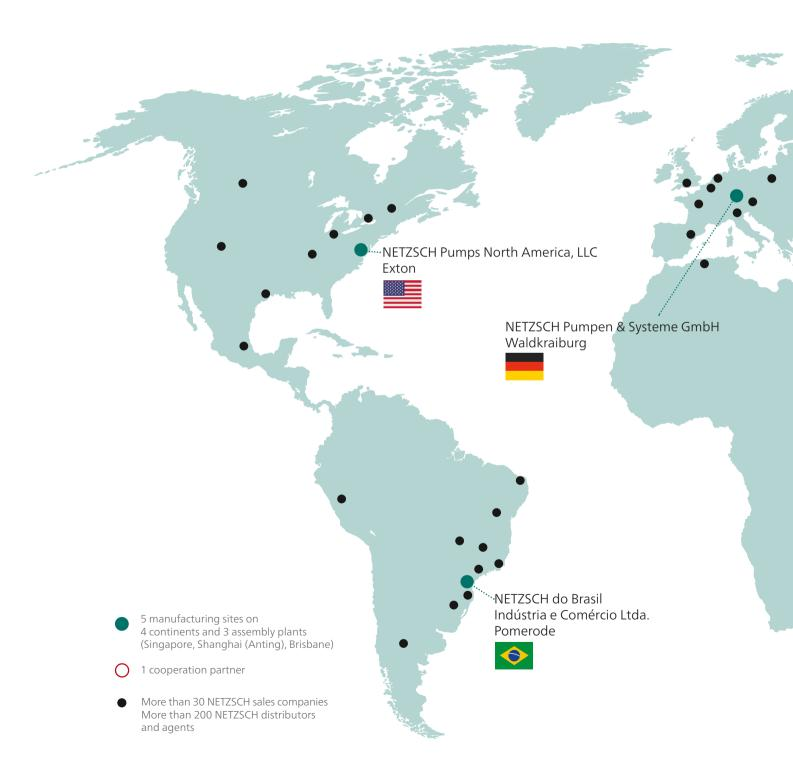
Within the Business Unit Pumps & Systems the Business Field Oil & Gas specializes in the delivery of systems with progressing cavity pumps for the production of crude oil and otherhighly viscous materials; the pumps are used throughout the world. Whether it is a large oilfield operator or a small production company – the experts at NETZSCH give their attention to all projects. At the same time we keep pace with the increasing technological demands by highly efficient work. The successful corporation of Research & Development with universities and operators of our pumps in the field proves this fact.

Content

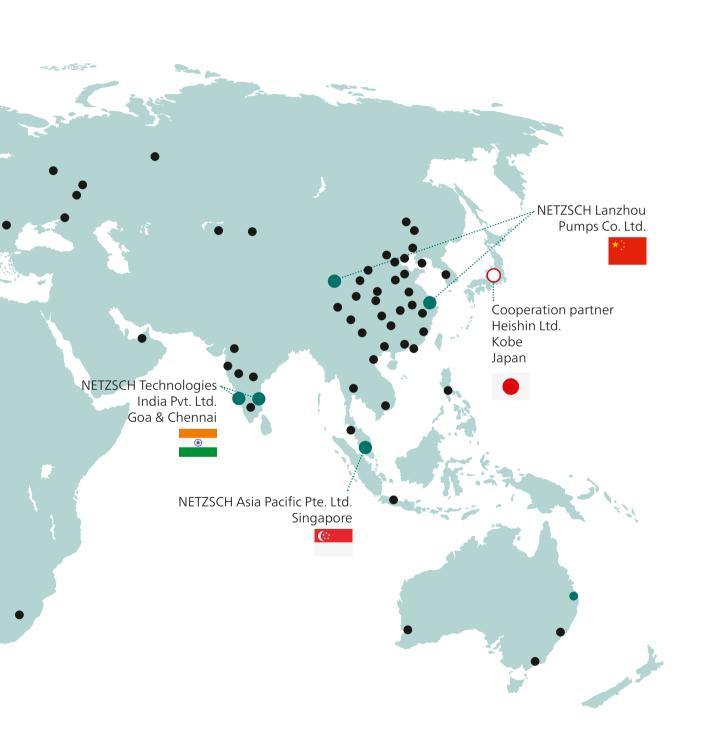
Hot Spots for NETZSCH Pumps	4
Upstream Solutions.	6
NETZSCH Drive Heads	8
PCP Pump Types	10
Special Pumps and Special Pump Systems	12
Technical Features	14
Mid-/Downstream Solutions	16
NETZSCH Multiphase Pumps	18
NETZSCH Transfer Pumps.	20
NETZSCH Injection Pumps, Sump and Caisson Pumps.	22
NETZSCH Gas Compressors	24
NOTOS® Multi Screw Pumps.	25
Accessories and Systems.	28
Removable contact form for Oil & Gas Upstream/Mid- and Downstream	30

FROM CANADA TO RUSSIA, FROM LATIN AMERICA Where there is heavy oil, there

NETZSCH progressing cavity pumps are first choice when API grades are below 25°.




to Indonesia & Australia is a hot spot for NETZSCH pumps



Optimum UPSTREAM Solutions

for Oil Water and Gas Production

The Progressing Cavity Pump System – the perfect solution when you face difficult media in the oilfield



Pump Equipment

- PC Pump
- Insertable Pump
- Torque Anchor
- Gas Separator
- Accessories

Drive Head Equipment

- Drive Head
- Three Phase Motor
- Control Panel
- Accessories

Rod String Equipment

- Sucker Rod
- Pony Rod and Polished Rod
- Non Rotating Centralizer
- Accessories

Well Head Equipment

- FBOP and SBOP
- Flow Tee
- Spool and Well Head Adapter

Further information

Product Catalogue Brochure NPS · 501








NETZSCH Drive Heads

APPLICATIONS HAVE PROVED THEIR RELIABILITY OVER DECADES



General features

- Different polished rod velocities can be achieved by changing the pulleys or by using a variable speed drive
- All drive head types can be supplied for the polished rod sizes 1 1/4 and 1 1/2
- Axial load: 9 to 33 klb
- Sealing system: stuffing box, mechanical seal or lip seal system
- Flow tee connection: tlange API Spec. 6A type 6B/thread API 5B

NETZSCH Drive Heads – model ATEX – are approved in compliance with directive 94/9/EC for use in zone 1 (compared to name plate zone II 2G EEx c,k II T3 classification and the conformity declaration).

The drive head is designed for commercial plant and in corformity to the following regulations and norms:

- Conformity to the Machinery Directive 2006/42/EC
- Conformity to pertinent provisions of ATEX Directive 94/9/EC
- Conformity to pertinent provisions of directives:
 - DIN EN 13463-1
 - DIN EN 13463-5
 - DIN EN 13463-8
 - DIN EN ISO 12100
 - DIN EN 1127-1
 - ISO 15136-2

Drive Head Accessories

Very often small accessories can be decisive for the safety of the service people and for the lifetime of the equipment. Based on the service experience for more than 20 years of PCP downhole pump installations and start ups NETZSCH offers a wide range of special tools.

Benefits and special features

- Operation in explosive atmospheres (CE II 2G EEX c, k IIB T3)
- Integrated overload protection
- Integrated hydraulic brake
- Integrated safety clamp
- Exchangeable sealing box
- Exchangeable flange connections

Spare part sets

on special request

Vertical Drive Head GH

Integrated Gear Box GH – Hollow Shaft

Features

- Used especially for high load (motor power)
- Integrated reduction allows a rotation reduction ratio of 1:4.

Specifications

- Power: 20 to 100 hp
- Speed range: 60 to 400 rpm
- Maximum torque: 3400 Nm
- Brake system: hydraulic Motor
- Transmission: gear box, pulleys and belts



Right Angle Drive Head RH

Angle Drive with Gearbox RH – Hollow Shaft

Features

- Used especially for very low polished rod speed
- The drive head has an integrated gear reduction
- The geometry of the angle drive head allows the alternative use of a combustion motor or hydraulic motor.

Specifications

- Power: 20 to 60 hp
- Speed range: 60 to 400 rpm
- Maximum torque: 2500 Nm
- Brake system: hydraulic, hydraulic motor or mechanical
- Transmission: gear box, pulleys and belts



Vertical Drive Head DH

Direct Drive DH – Hollow Shaft

Features

- Used for applications with higher rotations
- Economical and reliable

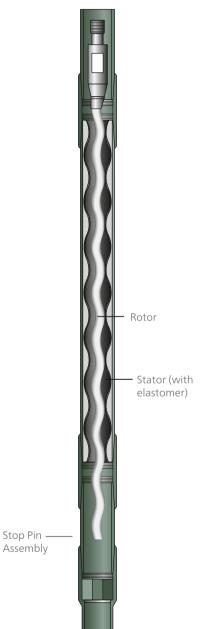
Specifications

- Power: 20 to 75 hp
- Speed range: 100 to 500 rpm
- Maximum torque: 2000 Nm
- Brake system: hydraulic or hydraulic motor
- Transmission: pulleys and belts



PCP Pump Types

MAKE THE RIGHT CHOICE FOR THE RIGHT APPLICATION



NTZ Rubber-metal Progressing Cavity Pumps

Efficient handling of fluid

- High viscosity oil more than
 50.000 cP at the well head
- High sand content up to 40% at the suction side
- High gas content app. 40% free gas at the suction side
- Water cut up to 100%
- Density up to 0.82 kg/dm³ (45° API)
- Temperature up to max. 160°C
- Pressure up to 300 bar
- Production up to 300 m³/day (1900 bpd)

Advantages

- Low life cycle cost
- Easy installation and transport
- Less number of wear parts

	Various types				
Pump Type	nominal production rate [m³/d]	nominal production rate [bpd]	max. differential pressure [bar]	minimum tubing size	minimum casing size
NTZ 166	0,5 to 4,5	3 to 30	240	1,66"	3 1/2"
NTZ 238	1,3 to 15	8 to 80	240	2 3/8"	3 1/2"
NTZ 278	3 to 130	20 to 800	300	2 3/8"	4 1/2"
NTZ 350	13 to 140	80 to 880	300	2 7/8"	5 1/2"
NTZ 400	25 to 475	160 to 3000	240	2 7/8"	5 1/2"
NTZ 450	60 to 390	375 to 2450	240	3 1/2"	6 5/8"
NTZ 500	110 to 475	695 to 3000	200	4 1/2"	6 5/8"





NTZ Metal-metal **Progressing Cavity Pumps**


- Maximum flexibility in the perspective of viscosity and temperature
- No elastomer: no risk caused by chemically aggressive fluids
- Perfectly suited for thermal treatment of the wells

NTU Even wall **Progressing Cavity Pumps**

Produced with steel tube corresponding to the internal geometry of the stator (helical). Thus the elastomer has a uniform wall thickness featuring a lower operational and starting torque due to its lower swelling when exposed to temperature varying and chemically aggressive fluids.

Advantages

- Short pump length
- Lower starting and operational torque
- Longer run life under severe fluid conditions
- Less influence due to temperature and chemicals
- Easier to assemble in wells with deviations
- Lower hysteresis
- Better heat distribution









NTU-DT Geometry



Special Pumps

AND SPECIAL PUMP SYSTEMS

ESPCP – Electric Submersible Progessing Cavity Pumps

Applications

The main feature of the Submersible Progressing Cavity Pumps (rotor & stator) is their assembly inside the tubing. Thus, the pump is not connected to the production line but assembled inside it.

Therfor it is ideal for:

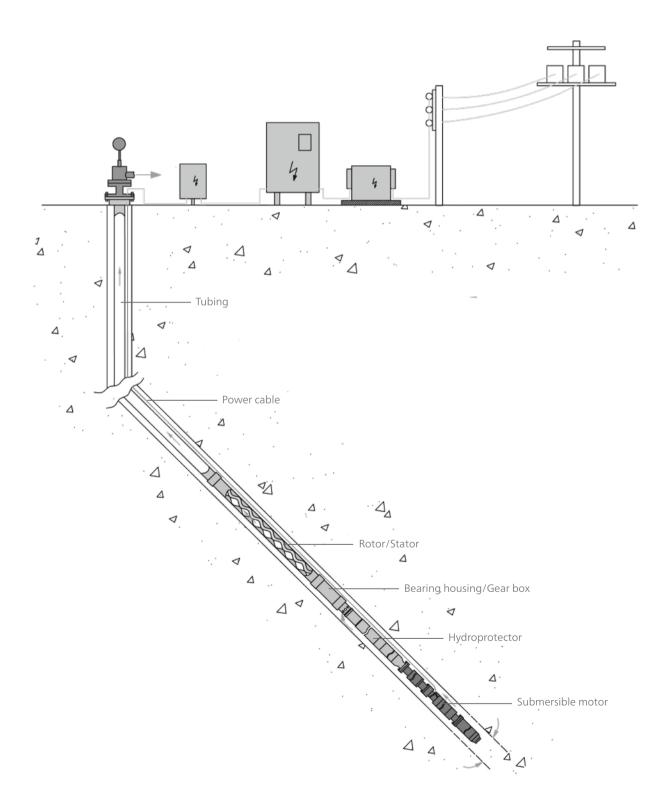
- Wells with low flow the cost of the intervention makes the use of a normal pump economically not suitable
- Wells with a high frequency of interventions (independent of the flow)
- Flow range 1,3 to 491 bpd at 100 rpm
- Pressure range 100 to 240 bar
- Pump with downhole sensors

Advantages • Minimal time of intervention Tubing Minimal costs of rig Minimal rig's costs in Rod workover services Connection Minimal produktion losses Pump change without removing it from the tubing Pump change with flushby equipment Up to 60 % savings in pump Тор . Packing replacement No removal of downhole sensors and cable **Anchoring Set** Insertable Seating Set Not Anchored Bottom Anchoring System Packing

Detailed Information

Anchored

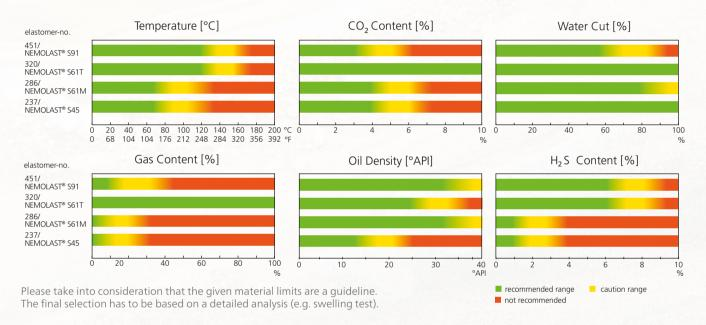
on special request



Technical Features

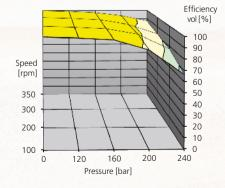
Material and Efficiency Information

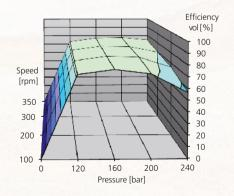
Elastomer Overview



Efficiency of Oil Production

The general efficiency is normally between 40 % and 70 %, compared to a 30 % efficiency for plunger pumping units and 35 % for electrical submerged centrifugal pumps. The range of volumetric efficiency of NETZSCH downhole PC pump systems is 75 % – 95 %.

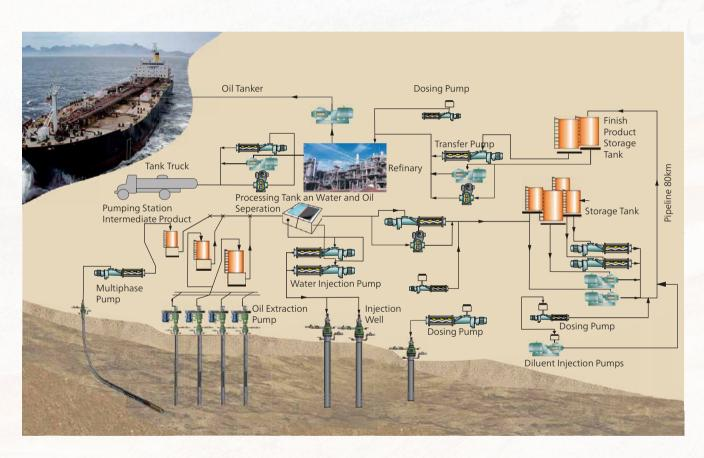






Application Process Flow Chart in Oil Field

From Upstream through Midstream and Dowstream Application, the wide product range of NETZSCH Pumps and Systems for the Oil & Gas Industry provides the optimum solution for you.





Optimum NETZSCH Products

for mid-/downstream applications

The highest standards for equipment and safety are a basic requirement for oil field work to ensure that processes remain safe and reliable. NEMO®, TORNADO® and NOTOS® pumps contribute to such safety and reliability. The complexity of pump media ranges from highly viscous to low-viscous, from shear-sensitive to heavily laden with solid matter. The sophisticated and reliable design meets the particular pump job requirements and contributes to efficient process control. These pumps meet the requirements of API 676 3rd edition and also NACE MR-0-175.

NEMO® Progressing Cavity Pumps

Standard pumps
Hopper pumps
Immersible pumps
High pressure pumps
(injection pumps)
L.Cap® High perfomance pumps
Custom built pumps

TORNADO® Rotary Lobe Pumps

Standard pumps Custom built pumps

NOTOS® Multiple Screw Pumps

2 Screw Pump: 2 NS 3 Screw Pump: 3 NS 4 Screw Pump: 4 NS

NETZSCH Engineering

Testing and quality control Inspection and certification Special documentation

NETZSCH Accessories

Protection devices
Flushing/Sealing pressure
devices
Control systems
Trolley assemblies
Tools
Skids
Valves

Wide Range of Applications

NEMO® progressing cavity pumps are normally used for fluids having the following properties:

- Shear-sensitive
- Low to high viscosity
- With or without solids
- Dilatant or thixotropic
- Abrasive
- Adhesive

Quality and choice

We manufacture according to international standards and are certified according to DIN EN 9001: 2000. We weld in accordance with ASME IX and use materials such as Chromium-Nickel steels, Duplex and Super Duplex steels, Hastelloy, Titanium, as well as synthetic and ceramic materials. NBR, HNBR and Viton are employed as elastomers. Materials are coated with corresponding products.

- Shaft seals are available according to API 682 with installation space API 610.
- Stuffing-box packing, lip seals, single-acting mechanical seals with and without quenching, dual-acting mechanical seals (back-to-back or tandem) as well as shaft seal-free designs with magnetic coupling.
- Thermosyphon systems according to API designs.



Compact design with flanged drive; low investment, operating and maintenance cost: Four rotor/stator geometries for optimised performance.



NEMO® SY bearing housing pump

Bare shaft pumps with double bearing in cast iron for high torques. Connection to the drive through flexible couplings, spacer couplings according to DIN or API.

1 Rotor

Wear and corrosion resistant design in all usual materials, as well as Duplex, Super Duplex, 254 SMO, Monel etc. (materials acc. to NACE available), hardened rotors to transfer medium with sand.

2 Stator

Vulcanised into a tube, with integrated seals on both ends in a variety of elastomers, plastics or metals. Stators with equal wall thickness for high temperature variations. We also supply special materials HSB, HNBR for products including H₂S and high temperature.

3 Drive Chain

Drive shaft and connecting shaft with coupling rod and two universal joints for power transmission from the drive to the rotor in all usual materials, as well as Duplex, Super Duplex, 254 SMO, Monel etc. (materials

according to NACE possible). For high volume and high pressure applications double seal pivot joints are available. It features high intensity, long-life and steady transmission.

4 Shaft Seal

Standard design with single acting, wear resistant mechanical seal independent of the direction of rotation; on request different types of single/double acting mechanical seals by various manufacturers, cartridge and special seals with circulation systems.

5 Suction and Pressure Housing

Flanges acc. to DIN, ANSI, JIS etc. or threads. Materials as cast iron, cast iron internal rubber-lined, Halar® coated, AISI 316 L or Ti, Duplex, Super Duplex, 254 SMO, Monel etc, (materials according to NACE available).

NETZSCH Multiphase Pumps

SUBSTITUTE THE EXPENSIVE ON-SITE SEPARATION

NETZSCH Multiphase Pumps

Large Range of Capacities and **Pressures**

- Flow rate from a few m³/h up to 600 m³/h (91,000 bpd)
- Pressure up to 60 bar
- NEMO L. Cap® high performance pumps in single and twin design cover flow rates up to 1000 m³/h (151,000 bpd)

Applications

- Pumping of oil, gas or water mixtures with solids
- Pumping from the well to the manifolds or gathering stations

NM105SY Capacity: 44-94 m³/h Pressure: 18 bar

Medium: multiphase water, gas, crude oil, H₂S

Gas rate: 85 %

Capacity: 11,5-50-55 m³/h Pressure: 23-30-35 bar Medium: oil, water, gas

Gas rate: 35 %







VM053SY

Capacity: 2-12 m³/h Pressure: 28-40 bar

Medium: oil, water, gas 20-30 %

Gas rate: 32 %

Advantages

- High content of sand and/or gas
- Low operating and maintenance cost
- Very low emulsifying effect on oil/ water mixtures
- Efficient transport of oil/water mixtures with a very high content of sand and/or gas
- Efficient transport of highly viscous products
- Almost pulsation-free pumping
- Installation in any position
- Near to no shear rate

Further information

NETZSCH Multiphase Pumps Brochure NPS · 409



NETZSCH Transfer Pumps

IDEAL FOR LOW PRESSURE APPLICATIONS

Transfer with NEMO® Progressing Cavity Pumps

Large Range of Capacities and Pressures

- Flow rate from a few m^3/h up to 1000 m^3/h (91,000 bpd)
- Pressure up to 36 bar
- The NEMO L. Cap® high performance pumps in single or twin design cover flow rates up to 1000 m³/h (151,000 bpd)

Advantages

- Low operational cost
- Efficient handling of viscous medium
- Transfer with high metering, repeated precision up to ±1 %
- Low emulsion of oil/water mixtures

Applications

- Transfer of viscous polymers from storage-tank to polymer stations
- Transfer of dilute polymer to well
- Transfer of crude oil from well to gathering station
- Pumping of exhausted polymers
- Transfer of sewage and mud
- Pumping of drilling sludge
- Pumping of slurries
- Pumping of cuttings
- Unloading of tank-trucks (special version for low ambient temperatures)
- Tank cleaning



NEMO L.Cap® Single Design



Transfer with TORNADO® Rotary Lobe Pumps

The TORNADO® rotary lobe pumps are self priming, valveless and offer high performance. They are designed for intermittent or continuous operation and provide gentle pumping of the media are ideally suited to transfer, process and dosing applications. They are selected and configured for the individual requirements of each application.

Large Range of Capacities and Pressures

- Flow rate from a few m³/h up to 1,000 m³/h (151,000 bpd)
- Pressure up to 6 bar



Advantages

- Variable, modular system
- Robust and space saving design
- Three lobe geometries
- Highly abrasion resistant protection plates or housing liners
- Adjustable housing for long service life
- Standard mechanical seal, fitted for any DIN 24960 seal (optional)
- The patented timing gear on the T1, its separate seals for pump and drive housing prevent ingress of any product leakage
- Bearing shafts on the rotary lobes with polygonal plug-in connection simplify maintenance of the T1
- T2 with Full-Service-In-Place Design

Further information


TORNADO® T.Proc® Oil & Gas Brochure NPS · 088



NETZSCH Injection Pumps, Sump and Caisson Pumps

FOR HIGH PRESSURE APPLICATIONS AND HIGH VISCOUS PRODUCTS

NETZSCH Injection Pumps



NETZSCH Sump and Caisson Pumps

Large Range of Capacities and Pressures

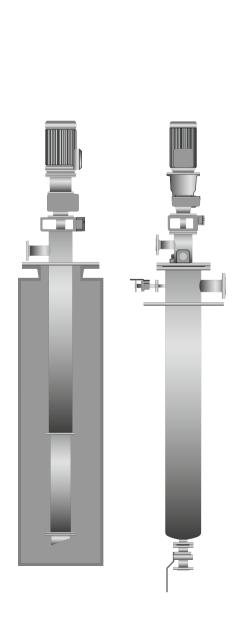
- Flow rate from a few m³/h up to 300 m³/h (45,000 bpd)
- Pressure up to 24 bar
- Immersible depth up to 12 m
- NEMO L.Cap® in vertical design covers flow rates up to 300 m³/h

Applications

- Handling of reclaimed oil
- Oil-seawater
- Mud-seawater
- Emptying of crude oil wagon
- Emptying tanks
- Pumping of hydrocarbon condensate

Advantages

- Compact equipment
- High efficiency
- Transfer of viscous medium with solids
- No dry-running
- Convenient installation





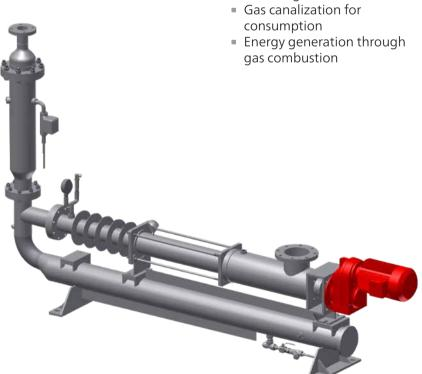


NETZSCH Gas Compressors

PCP GAS COMPRESSORS INCREASE THE WELL'S PRODUCTIVITY

Goals

Reducing backpressure on casing



Consequences

- Increases well's productivity
- Increases pump's efficiency, as less gas passes through the pump;
- Creation of self sufficient field: using natural resources to create energy and avoid gas being released into atmosphere

Advantages

- Managing low and medium volume of gas
- Cheaper than standard compressors
- Managing wet gas and condensates (purge system for condensates)
- Differential pressure up to 7 bar

NOTOS® Multi Screw Pumps

Since 1979 NETZSCH has been manufacturing Multi Screw Pumps. The most advanced technology is utilized to reach the high precision needed to produce these pumps. Reliability, durability and experience are some reasons why you should choose NETZSCH. NOTOS® multi screw pumps are typically used for transfer in the petrochemical industry and refineries for various media.

Applications

- Crude Oil
- Lube Oil
- Diesel
- Palm Oil
- Fuel Oil, HFO, LFO
- Asphalt
- Bitumen
- Produced water, oily water
- Vacuum residue

Advantages

- High efficiency
- Hydraulically balanced
- Low noise emission
- Long service life
- Low pulsation
- Synchronized spindles
- Complies with API 676 3rd Ed.







2 NS Series

- Flow rate up to 500 m/h³
 (2200 gpm)
- Pressure up to 16 bar (230 psi)
- Temperature up to 300°C (570°F)
- Viscosity up to 100.000 cSt

3 NS Series

- Flow rate up to 350 m/h³ (1500 gpm)
- Pressure up to 80 bar (1160 psi)
- Temperature up to 300°C (570°F)
- Viscosity up to 15.000 cSt

4 NS Serie

- Flow rate up to 1500 m/h³ (4500 gpm)
- Pressure up to 80 bar (1160 psi)
- Temperature up to 300°C (570°F)
- Viscosity up to 200.000 cSt

NOTOS® Multi Screw Pumps

IN OPERATION

Crude oil production and processing

Operating Conditions:

- Pump type: NOTOS® 2 NS
- Fluid: Crude Oil
- Flow rate: 250 m³/h
- Discharge Pressure: 8 bar
- Viscosity: 100 1000 cST
- Operating Temperature:
 10 ~ 50 °C





Offshore

Operating Conditions:

- Pump type: NOTOS® 3 NSFluid: ISO VG 46
- Flow rate: 3 m³/h
- Discharge Pressure: 30 bar

Cargo Pumps

Operating Conditions:

- Pump type: NOTOS® 4 NSFluid: Fuel Oil 1 A
- Flow rate: 130 m³/h
- Discharge Pressure:15,1 kg/cm²
- Viscosity: 605 cST
- Temperature: 20 to 60 °C
 Density: 1024 kg/cm³



Accessories and Systems

NETZSCH Seal Support Systems to enhance safety and increase the lifespan of your equipment

Goal

According to API682 4th edition the pump supplier is responsible for the complete unit including the sealing system.

With the design of the NETZSCH system we achieve the integration between seal and the respective support systems. As a result your process will become more efficient and more economical.

Benefits

The seal support system creates and maintains an optimal fluid environment at the mechanical seal. This provides an important contribution to better and safer plant operation without compromise. Safety is our key requirement. Investing in the seal support system will lead to significant cost savings in the long term: Total cost reduction will arise from immediate savings on installation, savings on maintenance budgets, a decrease in downtime and an extension of your meantime between failure. The seal support system complies with the latest international standards such as API, ASME and TEMA amongst others.



Questionnaire for Oil & Gas Upstream

Contact

company	address
name	phone
telefax	e-mail

Well Completion Data

Tren compie
well no.
vertical dept
well informat
well head inform
electrical pov
size
inside dia
weight
well head inform electrical pov size inside dia

Production Data

current lift method						
production rate	current	■ [bpd] ■ [m³/d]	planned	■ [bpd] ■ [m³/d]	water cut	[%]
pump setting depth*	current	■ [m] ■ [ft]	planned	■ [m] ■ [ft]	sand cut	[%]
dynamic fluid level*	current	■ [m] ■ [ft]	planned	■ [m] ■ [ft]	static fluid level*	■ [m] ■ [ft]
static BHP (at perf.)		■ [bar] ■ [psi]	prod	uctivity index	■ [b/d/psi]	■ [m³/d/psi]
dynamic BHP (at perf.)	■ [bar] ■ [psi]		casi	ing pressure		[bar] [psi]
GOR	= [i	m³/m³] ■ [cuft/bbl]	flow	line pressure		■ [bar] ■ [psi]

Fluid Data

chemical treatment	■ yes ■ no	bubble point pressure	■ [bar] ■ [psi]
paraffin production	■ yes ■ no	CO ₂ content	■ [%] ■ [ppm]
oil viscosity at surface	[cP]	H₂S content	■ [%] ■ [ppm]
oil viscosity at pump	[cP]	aromatics ⁴	[%]
chloride content	[%]	specific oil density ⁴	■ [bar] ■ [psi]
temperature at surface	■ [°C] ■ [°F]	temperature at pump	■ [°C] ■ [°F]

Attachments and Comments

■ ¹well bore geometry ■ ²completion details ■ ³wellhead drawing ■ ⁴fluid analysis ■ other *from surface

Questionnaire for Oil & Gas Mid-/Downstream

Contact

company	country	
department	phone	
name of the oilfield	fax	
name	e-mail	
address	project name	
	project number	

Fluid Data

Tara Data			
medium		water cut	[%]
fluid temperature	■ [°C] ■ [°F]	solid content	[%]
oil gravity	■ [°API] ■ [g/cm³] ■ [kg/m³]	H₂S content	■ [%] ■ [ppm]
viscosity	■ [cP] ■ [CST] ■ [mPas]	chloride content	■ [%] ■ [ppm]
GOR		CO ₂ content	■ [%] ■ [ppm]
bubble point pressure	■ [bar] ■ [psi]	particle size	■ [mm] ■ [inch]

System Data

production rate		discharge pressure	■ [bar] ■ [psi]
suction pressure	■ [bar] ■ [psi]	ambient temperature	■ [°C] ■ [°F]

Electric Data or

operating voltage	V
cycles	Hz
protection	

Pneumativ or Gas Data or

air or gas pressure	■ [bar] ■ [psi]
air or gas consumption	■ [m³/min]
gas structure	

Hydraulic Data

Please send a quotation for

oil pressure	
oil consumption	

Options

pump bare shaft	base plate or moving device	coupling	shut off valves	relief valves	
control panel	Protection	Requirements	■ API 676	■ API 682	
VSD	■ mechanical ■ electrical ■ frequency				

Shipping Data

EXW	ex works (defined location)	FOB	free on board (defined port or shipment)	CIF	cost insurance fright (defined port or destination)
FCA	free carrier (defined location)	CFR	cost and freight (defined port or destination)	FIP	cost insurance paid (defined port or destination)

Signature and date

Comments



Accessories and Service for Upstream applications

Pump System Accessories

- Control line
- Production line

Pump Accessories

- Pump joints
- Couplings

Drive Head Accessories

- Power belts/V-belts
- Packings
- Ring joints

Rod Accessories

- Polished Rod Couplings
- Couplings/Cross Couplings

Complete Well Production Simulation and Optimisation

Complete Monitoring System



Accessories and Service for Mid-/Downstream applications

Safety Valves and Bypass System

Safety valves and a bypass system installed between the inlet and outlet can protect the system. When the actual pressure exceeds the set pressure, the safety valve is opened and the medium flews by passes the pump housing.

Dry Running Protection

When the temperature of the medium in the pump exceeds the set value or no medium passes through, the NEMO® pumps equipped with STP-2A dry running protective system will stop operation automatically.

Control Panel

- Frequency inverter
- Complete instrumentation
- Flow-meter

Diaphragm Pressure Gauge and Over Pressure Protection

- Gauge isolated from the media by a generously dimensioned diaphragm
- Stainless steel diaphragm
- Display of operation pressure
- For highly clogging fluids
- Shutdown at the pre-selected pump's maximum discharge pressure
- Pressure range of 0 ~10 / 0 ~16/ 0 ~25 / 0 ~ 40 bar

Heating Jacket

For special applications, such as the pumps installed in cold regions, we provide pumps with a heat preservation jacket. By flushing the jacket with hot water the whole pump will be heated, hence the required temperature, viscosity, and fluidness of the medium will be ensured.

After Sales

- Commissioning on request
- Start-up on request
- Maintenance at site
- Training at site and in-house

The NETZSCH Group is a mid-sized, family-owned German company engaging in the manufacture of machinery and instrumentation with worldwide production, sales, and service branches.

The three Business Units – Analyzing & Testing, Grinding & Dispersing and Pumps & Systems – provide tailored solutions for highest-level needs. Over 3,500 employees at 210 sales and production centers in 35 countries across the globe guarantee that expert service is never far from our customers.

The NETZSCH Business Unit Pumps & Systems offers with NEMO® progressing cavity pumps, TORNADO® rotary lobe pumps, NOTOS® multi screw pumps, macerators/grinders, dosing technology and equipment custom built and challenging solutions for different applications on a global basis.

Proven Excellence.



NETZSCH Pumpen & Systeme GmbH Oil & Gas Upstream Geretsrieder Str. 1 84478 Waldkraiburg Germany

Tel.: +49 8638 63-2800 Fax: +49 8638 63-92800 info.nps@netzsch.com NETZSCH Pumpen & Systeme GmbH Oil & Gas Mid-/Downstream Geretsrieder Str. 1 84478 Waldkraiburg Germany

Tel.: +49 8638 63-2277 Fax: +49 8638 63-92277 info.nps@netzsch.com

